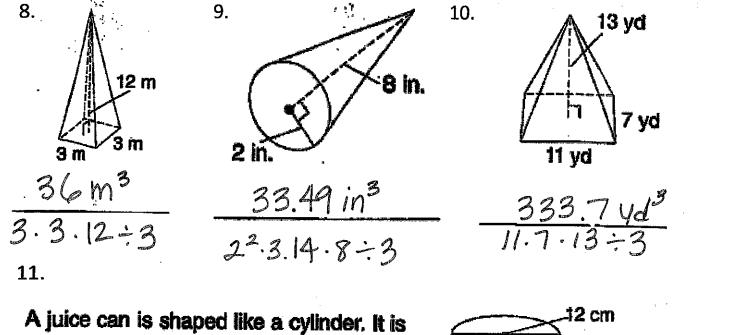

Na	me:	Key		Date:	Hour:		
		quiz on volume ALL OF YOUR			nay use a calc	ulator but be su	re
Fin	d the <u>y</u>	VOLUME of ea	ch figure.		-		
1.	4 cm	s cm	2.	3 ft 2 6 ft	3. 2 ft 5	m 3.2	2- m
	8 4.5	0 cm ³ -2.8	6	36 <i>f</i> + ·3.2 =	3 363	3.2 m 25.6M 3.2.3.2-2	35
4.		$\frac{3}{1+24}$	36 24	5.	9 in	3m 9.4-2.8	
	5	4 wits	.3		1 / 4. in	3	
6.		cm . 3.14 · 3	3 cm	7.	yd 3 yd	n2 n 11	1.0
		50.720	<u>m</u> 3	2	7.684	3 ² .3.14.4	F-3

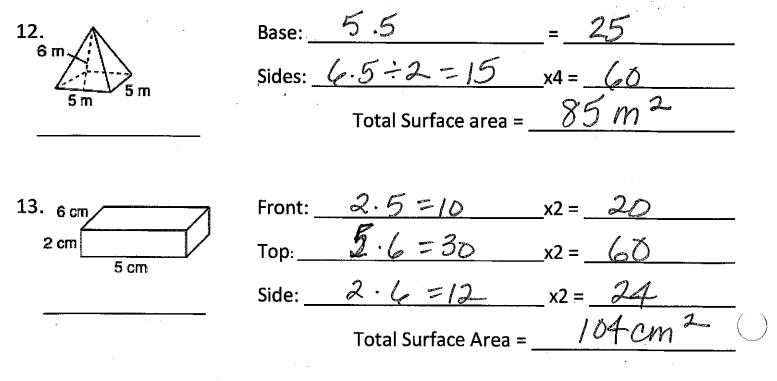


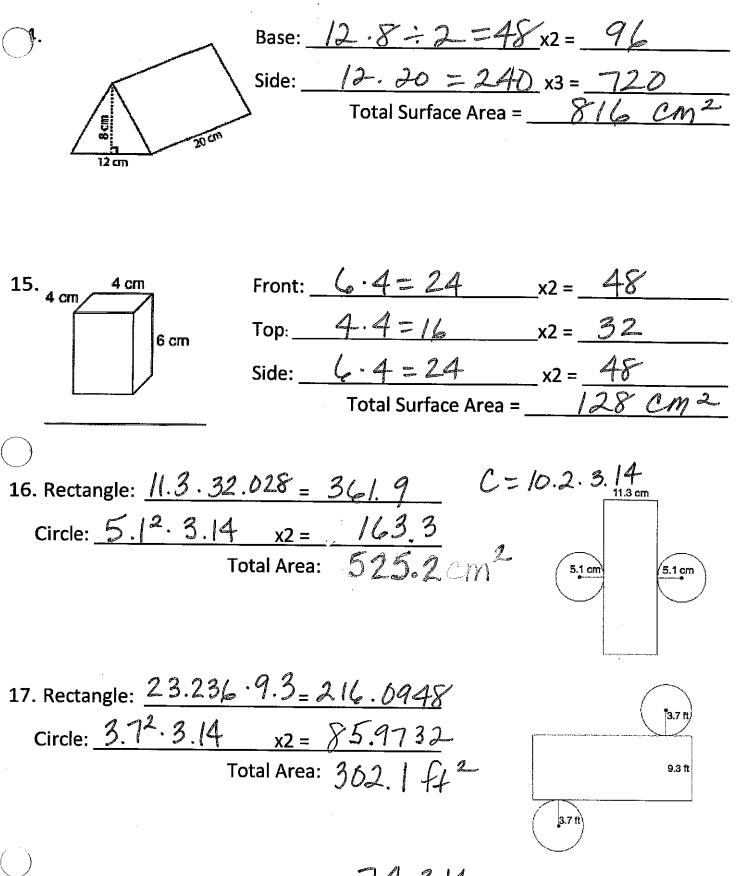
12 centimeters wide and 16 centimeters tall. Find its volume to the nearest whole number. Use 3.14 for π .



<u>1,808.64 cm³</u> 6²·3.14·16

Find the **SURFACE AREA** of the following figures.





7.4.3.14

· · ·